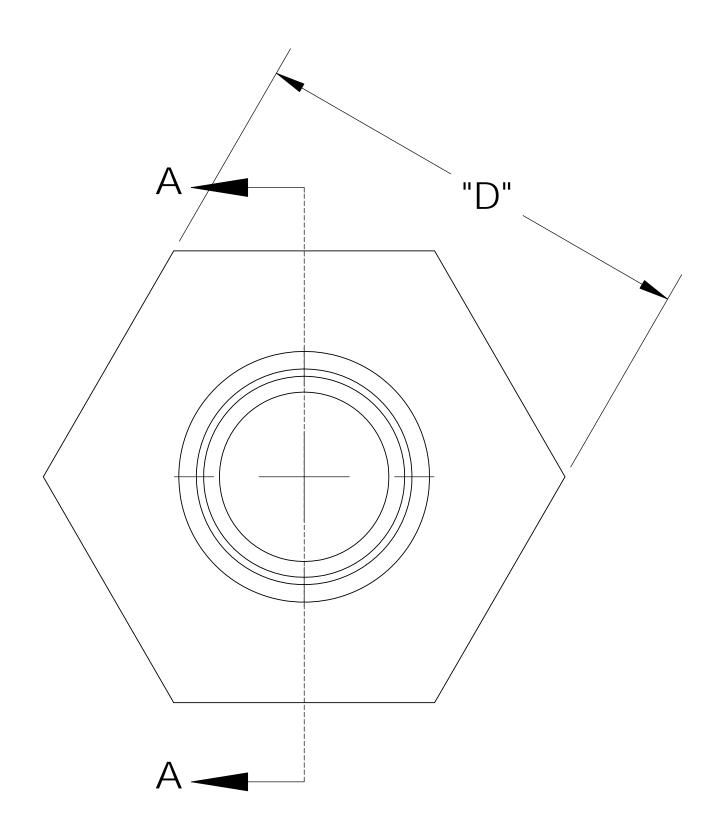
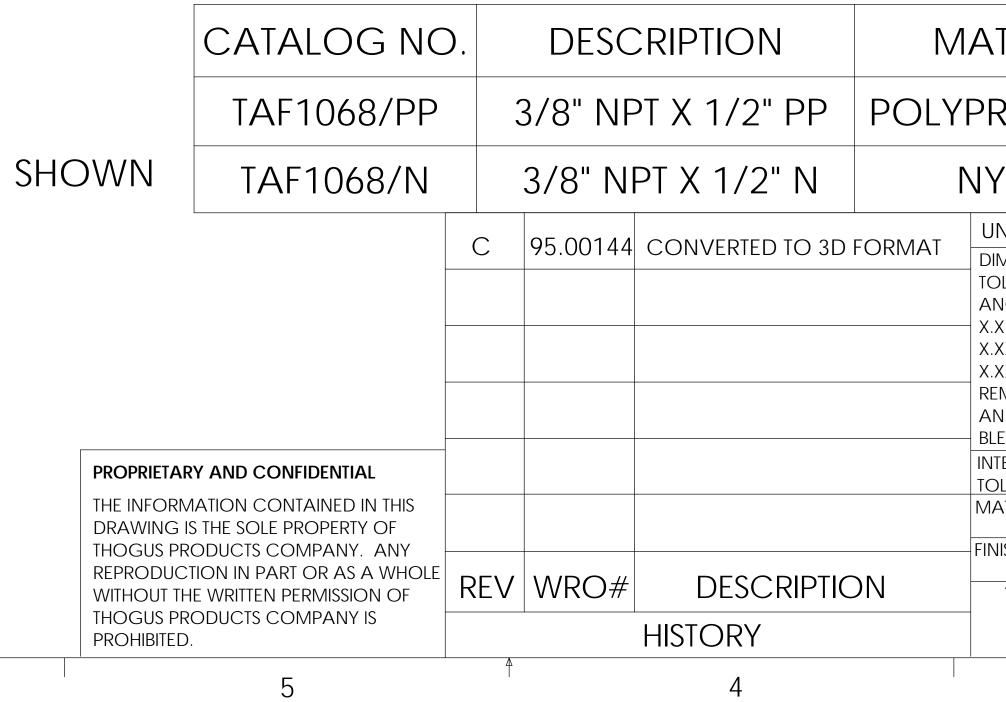


6	5	4

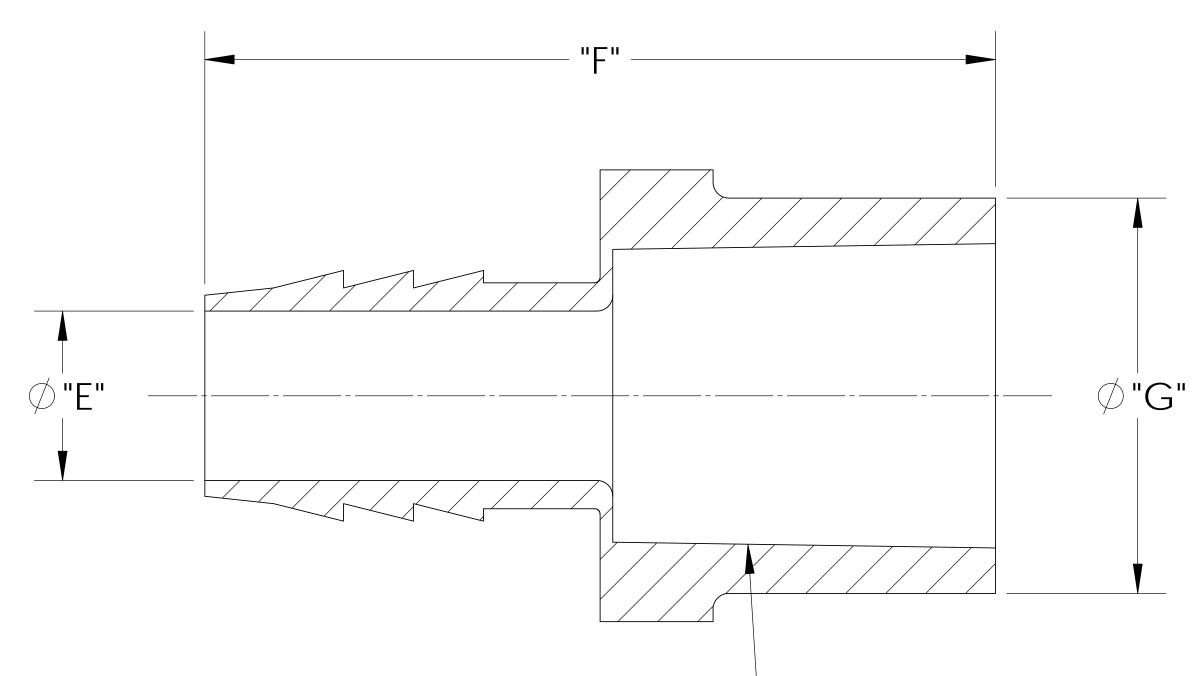
UNCONTROLLED IF PRINTED; CONTROLLED DOCUMENT LOCATED IN IQMS DOCUMENT CONTROL





Ø"C"

ATERIAL	DIM	"A" DIM		"B"	DIM "C"		DIM	"D"	DIM "E"	DIM "	F"	DIN		
ROPYLENE	.865		.490		.550		.9	9	.370	1.72		. 8		
YLON	.87	5.500		0	.555		1.0	0C	.375	1.75)	.8		
UNLESS OTHERWISE SI			NAME DATE		DATE					L				
DIMENSIONS ARE IN INCHES TOLERANCES:		DRAW	'N	JRM		05/24/11	T							
ANGULAR: $\pm 0.5^{\circ}$ X.X = ± 0.1 X.XX = ± 0.05 X.XXX = ± 0.015 REMOVE ALL SHARP EDGES AND BURRS		CHEC	KED	KD	J	5/24/11	/24/11		Thogus You think it, we can mal					
		ENG APPR.				XX/XX/XX	33490 PIN OAK, AVON LAKE, OI			OH 4	4012			
		MFG APPR.				XX/XX/XX	TITLE:		NPT FEMALE X 1/2'					
BLEND ALL RADII TO 0.01IN		Q.A.				XX/XX/XX	BARB ADAPTEI				,			
NTERPRET GEOMETRIC TOLERANCING PER: ANSI Y 14.5 1994		COMMENTS:												
MATERIAL: PP, N	1 11.0 1771						SIZE	DWG	G. NO.					
INISH: NA							B		TAF1	268				
THIRD ANGLE PROJEC	CTION:													
		DO NOT SCALE DRAWING			SCALE: 2:1 MASS:		MASS:	SHEET		ET 1				
3				2				1						



SECTION A-A

-FEMALE 3/8"-18 NPT

